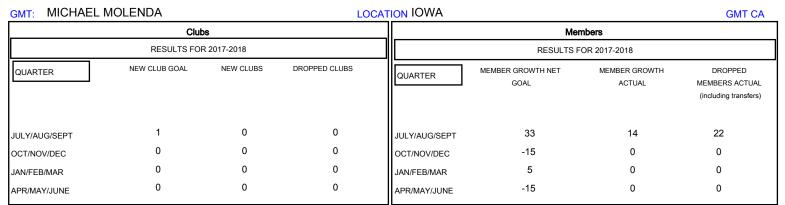
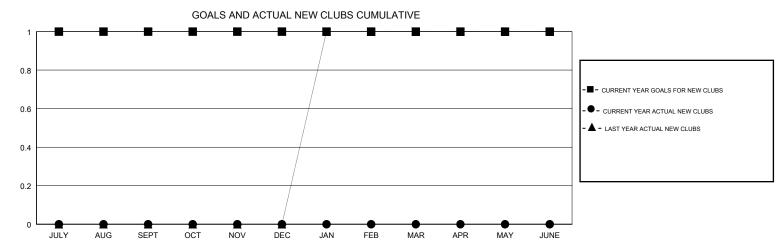


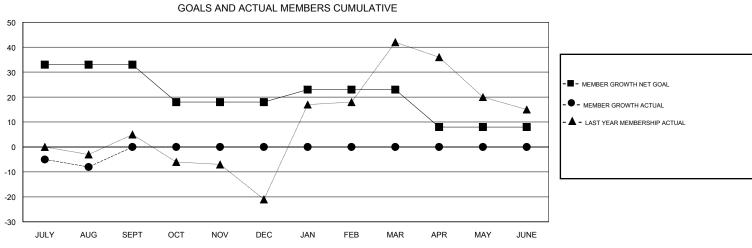
## MONTHLY MEMBERSHIP PROGRESS REPORT

## District 9 SE

Results as of: 08/31/2017







DROPPED CLUBS: 0  DROPPED MEMBERS		9 CLUBS OF 49 ADDED 1 OR MORE NEW MEMBERS	GENDER DISTRIBUTION  MALE 834 (71.47%)  FEMALE 333 (28.53%)  Women Percentage Fiscal Year Goal: 29%	
DECEASED	2	CLICK HERE FOR CUMULATIVE  MEMBERSHIP DATA	TOTAL FAMILY UNIT MEMBERS	233
CLUB CANCELLED	0			447
OTHER	20		FAMILY MEMBERS PAYING HALF DUES	117
TOTAL	22		1	